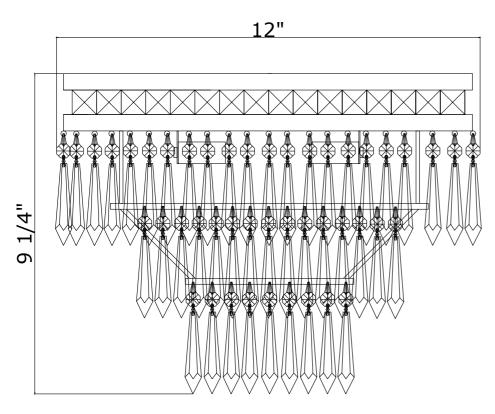
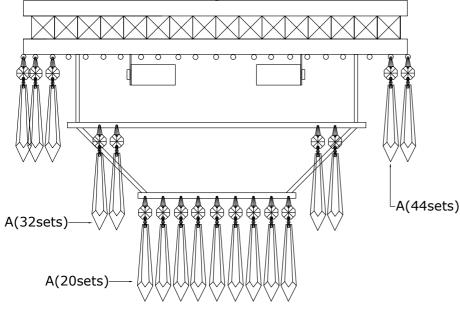



CRYST⊕ ΑΛΛΑ

LIGHTING THE WAY FOR SIXTY YEARS

ASSEMBLY INSTRUCTION MODEL #5260-OS-CL-MWP







You will need 3- Candelabra Base Bulb

40 Watts recommended 60 Watts Max.

USE LED BULBS FOR EXTENDED USE The fixture is Damp rated

HOW TO INSTALL:

Place the fixture parts on a soft cloth-covered platform before installation of fixture.

- 1. Install the mounting bar onto the outlet box.
- 2. Raise the fixture up over the threaded nipple on the mounting bar. After the wire connection is completed, Secure with the finial.
- 3. Dress the crystals as illustrated.

Crystal Sets A. 96 Sets. (1)14mm + (1)60mm plug

WARNING: This product can expose you to Lead, which is known to the State of California to cause cancer and/or birth defects or reproductive harm.For more information go to www.p65warnings.ca.gov





LIGHTING THE WAY FOR SIXTY YEARS

ASSEMBLY INSTRUCTION MODEL #5260-OS-CL-MWP

Part Number

Part Numbers-For Hanging

- A.(1)-Mounting hardware Wire connector ×2. Mounting bar ×1. Hex nut ×1. Thread Nipple ×1. Screw ×2.
- B. (1)-Fixture body Banding; Ø11".
 Socket x3.
 44 round crystal pins.
- C. (1)-Basket Ring ; Ø7" First layer of ring ; 32pin holes. Second layer of ring ; 20pin holes.
- D. (1)-Ball Nut-XSN5260OSBANUT

