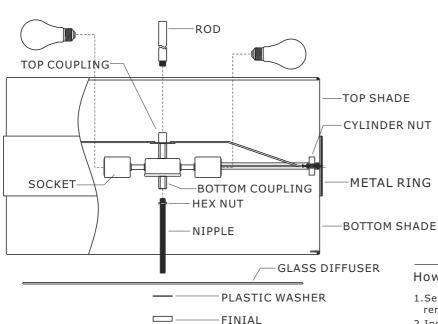
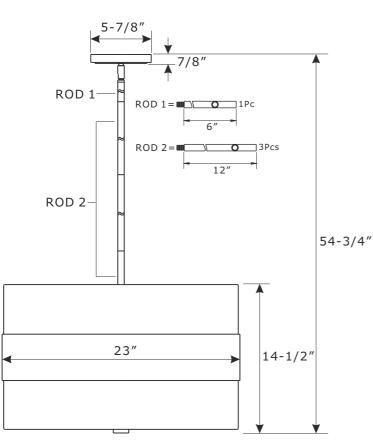
## CRYST RAMA



ASSEMBLY INSTRUCTION MODEL#297-PN





HOW TO REPLACE BULB:

FROM THE TOP OPENING OF SHADE, REPLACE PREVIOUS BULB W/ NEW BULB.

(IF REPLACED FROM THE BOTTOM, YOU NEED TO REMOVE THE BOTTOM FINIAL AND DIFFUSER TO REPLACE THE BULB.)



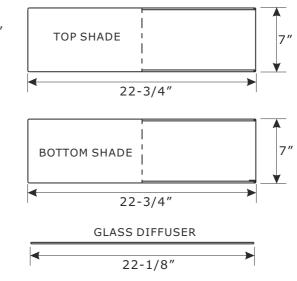
All electrical components must be installed by a licensed electrician in accordance with the National Electric Code and the appropriate local electrical codes.



You will need 5-Medium Base Bulb 60 Watts Recommended 100 Watts Max. USE LED BULBS FOR EXTENDED USE This fixture is Dry rated

## How to install

- 1.Separate the mounting plate from the canopy kit by removing the screws.
- 2.Install the mounting plate to the outlet box using two outlet box screws.
- 3.Determine the preferred hanging height and adjust the required rods.
- 4. Feed the wires through the rods and connect them together.
- 5.Slip canopy kit along wire and thread it into the top of the rod assembly.
- 6.Install canopy onto the mounting plate, and secure with the mounting screws.
- 7.Install the bulb(not included) into the socket.
- 8.Thread the nipple onto the coupling and adjust the length of nipple to fit with the glass. Tighten it with hex nut.
- 9.Slide the glass diffuser and the plastic washer over the nipple, then secure with the bottom finial.



WARNING: This product can expose you to Lead which is known to the state of California to cause cancer and/or birth defects or reproductive harm. For more information go to www.P65Warnings.ca.gov

## CRYST RAMA



ASSEMBLY INSTRUCTION MODEL#297-PN

## Part Number

Part Numbers

- A. (1)-Mounting hardware
- B. (1)-Mounting plate
- C. (2)-mounting screw
- D. (1)-Canopy kit W5-7/8"xH7/8" #XRF290PNCAN5.875IN
- E. (1)-Rod D5/8"xL6" #XRF290PNROD6IN
- F. (3)-Rod D5/8"xL12" #XRF290PNROD12IN
- G. (1)-Top shade W22-3/4''xH7'' #XRF297PNSHA22.75IN
- H. (6)-Cylinder nut
- I. (1)-Bottom shade W22-3/4"xH7" #XRF297PNBOTSHA22.75IN
- J. (1)-Metal ring
- K. (1)-Hex nut
- L. (1)-Nipple
- M. (1)-Glass diffuser #XRF297DIF22.125IN
- N. (1)-Plastic washer
- O. (1)-Bottom finial #XRF293PNFIN

